
CIC-14 REPORT COLLECTION
REPRODUCTION
COPY



LAMS - 3141 C.3

And the second s

1 February 1946

This document contains 8 pages

SEARCH FOR SLOW-NEUTRON-INDUCED FISSION OF N 239

WORK DONE BY:

REPORT WRITTEN BYS

Martin Deutsch John A. Mickel Margaret M. Ramsey Martin Deutsch John A. Miskel

Classification changed to UNCLASSIFIED

by authority of the U S. Atomic Energy Commission,

The integy commission,

By REPORT LIBRARY 33. Bashing 5-26-57

This document in the manifest within the meaning of the Trace of the revelation of the meaning o





-2-



ABSTRACT

A sample of about 5 x 10⁻⁷ gm of Np was prepared by slow-neutron exposure of uranium depleted of v^{235} . An apparent cross section of Np²³⁹ for slow-neutron fission of (light) x 10⁻²⁴ cm was observed. Because of the possibility that normal (undepleted) uranium may have been introduced as an impurity during manipulation of the sample this value is interpreted as indicating only an upper limit of $\sigma_{\rm p}(N_{\rm p}^{239})$ < 20 x 10⁻²⁴ cm².



-3-




SEARCH FOR SLOW-NEUTRON-INDUCED FISSION OF N

The question whother fission of N 239 can be induced by slow neutrons seemed worth answering not only to round out our knowledge of transurance nuclei but also because a very large cross section for this process might conceivably be important in future very-high-intensity chain-reacting installations. In analogy with Pa251, Np259 should not show slow-neutron fission. Also, since Np257 has an (n,f) threshold of about 400 KeV, the heavier Np259 should certainly require fairly-high-energy neutrons.

Np 239 was prepared by slow-neutron irradiation of v^{238} and the subsequent beta decay of v^{239} . Uranium impoverished in the light isotopes was used. This has the advantage that the sample is less radioactive after bombardment, making manipulation less cumbersome. Furthermore the danger of v^{239} contamination of the neptunium is correspondingly reduced. The ratio of the isotopes 238,235 in our sample was 3500. About 200 gm of v^{239} prepared of this material was exposed in the BeO tamper of the Les Alamos "waterboiler" for three days of intermittent operation.

The chemical operation procedure was carried out with a view to obtain neptunium free of uranium and plutonium. The UO₃ was dissolved in concentrated nitric acid, a 3 percent sulphurous acid was added to reduce the neptunium, until the solution was about 2M in HNO₃ and contained about 2 gm/liter of uranium. 50 mg of lanthanum was added. The solution was made 2M in HF, precipitating LaF₃ and the neptunium in the +3 state. The fluoride precipitate was dissolved by

<u>-L</u>-



fuming with sulphuric acid. The neptunium was then oxidized quantitatively by treating with 0.3M KBrO in 2M H2SO, for half hour. This does not oxidize the plutonium which was then precipitated with the lanthanum carrier by adding HF. The supernatant, containing the neptunium was taken to dryness and fumed with sulphuric acid. This cycle of fluoride precipitation with alternate oxidation and reduction was repeated three times. The last precipitation of the (reduced) neptunium fluoride was carried out with only 0.25 mg of lanthanum carrier, Before this last precipitation a small aliquot (about 6 percent of the total) was taken out. The fluoride precipitate was slurried and deposited on a platinum foil. This was mounted in a small paralleleplate ionization chamber for fission counting. A fraction of the aliquot, 0.5 percent of the total neptunium, was deposited on another platinum foil which was mounted in a second paralleleplate ionization chamber for alpha counting.

The gas in the chamber used for alpha-ray counting was continuously purified by circulating over hot calcium metal. Identical "fast" feedback linear amplifiers were used with the two chambers. The rise time (high-frequency cutoff) of the amplifiers was about 0.1 microseconds and the decay time of the pulses was about 0.3 microseconds. This short resolving time was required to avoid spurious pulses due to accidental "piling up" of a large number of neptunium beta rays. The number of beta particles in the alpha chamber was about 2 x 10 per second and in the fission chamber about 4 x 10⁹ per second. The absence of pile-up pulses in the alpha counting chamber was proved by placing a beta ray source of similar strength into it. The fission chamber was placed in the graphite column of the





waterboiler and exposed to a neutron flux of about 10⁹ neutrons/cm² sec. Counting of both samples started less than four hours after the last separation from plutonium. No pulses were observed. In the case of the fission counting chamber no pulses were observed in the absence of slow neutrons, as was demonstrated by lowering the cadmium curtain in the graphite column.

Fig. I shows the counting rates of the alpha ray and fission counters as functions of the time after the last separation from plutonium. The counting rate of the alpha-ray sample is represented very well by the equation

$$n_{s} = (2d_{1+0},7) + (250+3) (1 - e^{-\lambda t}) counts/min$$


and that of the fission counter

 $n_{\star} \approx (510 \pm 50) + (16600 \pm 200) (1 - e^{-2t})$ counts/min where λ is the decay constant of Np^{239} , taken to be 0.0258 hr⁻¹ and t is in hours. The background counts of 2.5 ± 0.2 min⁻¹ in the alpha counter and 170 ± 10 in the fission counter were subtracted in Fig. 1 and in the above equations.

It may be safely assumed that all of the observed alpha activity was due to plutonium either growing from neptunium or present initially because of incomplete separation. The activity of all reasonable contaminants is probably negligible. Thus we find that initially the ratio of the number of plutonium atoms N to that of neptunium atoms N was

$$N_{49}/N_{39} = 2.4/230 = (1.04 \pm 0.3) \times 10^{-2}$$

In the case of the fission count the situation is more complicated. Besides the plutonium, possible fission of neptunium and contamination by v^{235} may contribute to the observed activity. We denote the number of v^{235} atoms by v^{235} and the several cross sections for thermal neutrons by v^{235} with appropriate indices. Then



we have, neglecting square terms in small ratios:

 $(N_{49}\sigma_{49} + N_{39}\sigma_{39} + N_{25}\sigma_{25})/N_{39}\sigma_{49} = 510/16600 = (3.07 \pm 0.3) \times 10^{-2}$

The first term on the left of this equation was determined by the alpha count as shown above. In order to determine uranium centamination, the main sample was removed from the platinum feil and a fluorimetric determination of uranium was made by the analytical group of the chemistry division. Complete removal of the sample was checked both by alpha count and fission count. The result indicated that there was $(h \pm 1) \times 10^{-6}$ gm of uranium present. If all of this was due to incomplete separation in our chemical procedure, i.e., if it was depleted material, then it corresponded to $(1.15 \pm 0.25) \times 10^{-9}$ gm of u^{235} . On the other hand the final alpha activity of the sample indicated that there was initially about 5.8×10^{-7} gm of Np²³⁹ present. Taking into account the different fission cross sections of uranium and plutonium, we have

 N_{25} r_{25}/N_{39} r_{49} $s_{542}/765$) (1.15/5.8) x 10^{-2} $s_{542}/765$ (1.4 $r_{55}/765$) x 10^{-3} Combining this with the fission activity due to the plutonium initially present, we find

 $39/149 = (3.07 - 1.04 - 0.14) \times 10^{-2} = (1.9 \pm 0.5) \times 10^{-2}$ or, using the fission cross section of Pu^{239} , 765×10^{24} cm²

However it is quite possible that some or all of the observed uranium contamination was introduced into the sample during manipulation and was therefore not depleted of U²³⁵. In this case the uranium contamination alone could easily account for all of the observed fission activity. Thus we are inclined to interpret our result

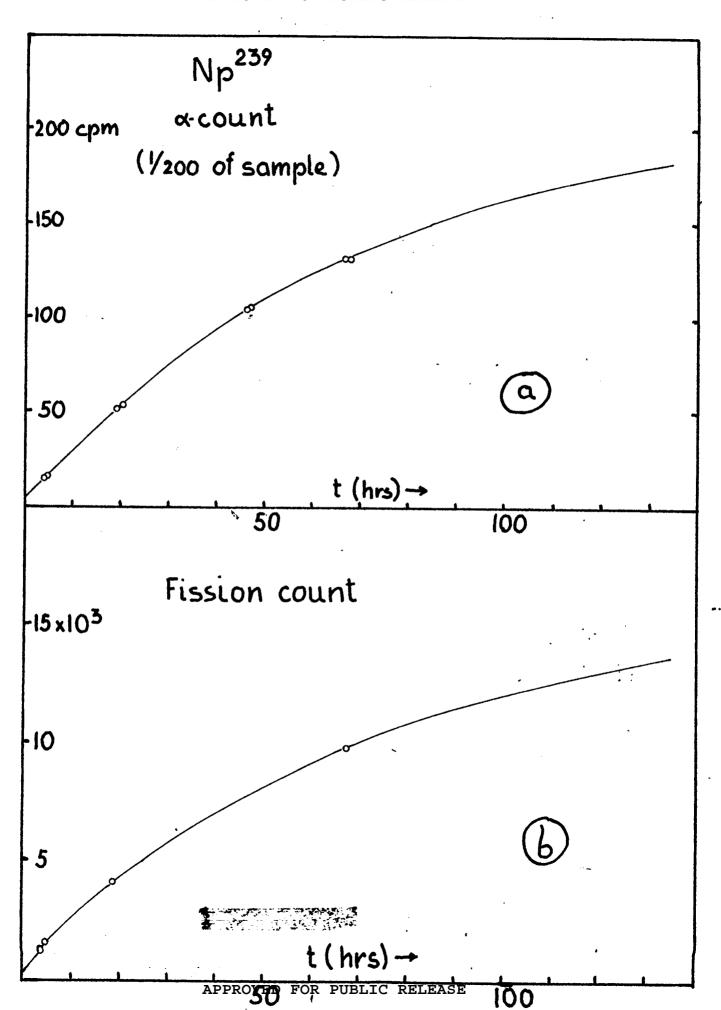
∍7**-**



as an upper limit, indicating for Np²³⁹ a fission cross section $\sigma_{\rm f}({\rm Np}^{239}) < 20 \times 10^{-21} \, {\rm cm}^2$

The departure of both authors from the project has prevented a repetiteion of the experiment at this time.





APPROVED FOR PUBLIC RELEASE

UNCLASSIFIED

CCU!: ENT ROCid



APPROVED FOR PUBLIC RELEASE