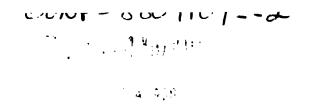
LEGIBILITY NOTICE

A major purpose of the Technical information Center is to provide the broadest dissemination possible of information contained in DOE's Research and Development Reports to business, industry, the academic community, and federal, state and local governments.

Although a small portion of this report is not reproducible, it is being made available to expedite the availability of information on the research discussed herein.



Los Alemos National Laboratory is operated by the University of California for the United States Department of Energy under contract W-7405-ENG-36.

LA-UR--88-2524 DE88 014407

TITLE: HUGONIOT MEASUREMENTS IN BROMOFORM: LOOKING FOR SHOCK-INDUCED REACTION

AUTHOR(S): Stephen A. Sheffield

SUBMITTED TO: Shock Wave Symposium

DISCLAIMER

This report was prepared as an account of work sponsored by an agency of the United States Government. Neither the United States Government nor any agency thereof nor any of their employees, makes any warranty, express or implied, or assumes any legal hability or responsibility for the accuracy, completeness, or usefulness of any information, apparatus product, or process disclosed, or represents that its use would not infringe privately owned rights. Reference herein to any specific commercial product, process, or service by trade name, trademark, manufacturer, or otherwise does not necessarily constitute or imply its endorsement, recommendation, or favoring by the United States Government or any agency thereof. The views and opinions of suthors expressed herein do not necessarily state on reflect those of the United States Government or any agency thereof.

By acceptance of this article, the publisher recognizes that the U.S. Government retains a nonexclusive, royalty-free license to publish or reproduce the published form of this contribution, or to allow others to do so, for U.S. Government purposes.

The Los Alamos National Laboratory requests that the publisher identify this stricts as work performed under the auspices of the U.S. Department of Energy

DISTRIBUTION OF THIS DECOMPANY AND AND A

SALAMOS Los Alamos National Laboratory Los Alamos, New Mexico 87545

HUGONIOT MEASUREMENTS IN BROMOFORM: LOOKING FOR SHOCK-INDUCED REACTION[†]

Stephen A. SHEFFIELD

Los Alamos National Laboratory, P. O. Box 1663, Los Alamos, NM 87545

ABSTRACT

Electromagnetic particle velocity gauging has been used to measure shocks in bromoform to determine at what pressure shock-induced reaction occurs. Earlier work done at Los Alamos seemed to indicate reactions may occur at pressures as low as 3 GPa. Five experiments were done between 3 and 10 GPa. No evidence of reaction was observed in any of these experiments, although the data at 10 GPa had some unexplained perturbations in them. The data were very close to the universal liquid Hugoniot prediction for bromoform. Based on this and the earlier higher pressure data, it is estimated that reaction begins at shock pressures above 10 GPa, eliminating this material as a candidate for further easy study on our single-stage gun.

I. INTRODUCTION

Bromoform (CHBr₃) shock experiments have been carried out at Los Alamos in the past by Ramsay¹ in the early 1960's and McQueen² in the early 1980's. Motivation for the early experiments centered around understanding why some explosive liquids become opaque during the initiation process. Nonexplosive liquids were studied in an effort to find a material that goes opaque under shock conditions. Bromoform was found to exhibit this characteristic above 6 GPa with induction times of 1 to 2 us.¹ Although Hugoniot measurements were made from 3 to 24 GPa, no definite reason for the material becoming opaque was determined. It was noted, however, that the Hugoniot data appeared to have an odd shape when compared with the water Hugoniot in the shock-velocity particle-velocity plane. In the later experiments McQueen observed that when bromoform is shocked to higher pressures (above 20 to 30 GPa), the shock front emits radiation that is sensitive to the shock pressure. In fact this material is being used by McQueen² as both a shock time-of-arrival detector and an indicator of wave profile changes occurring in materials in contact with the bromoform (by measuring the emitted light-time profiles).

The above information led us to look at bromoform as a possible material for further study, to determine if the reactions (particularly the low pressure reactions) were mea

surable with particle velocity gauges. Because of its high density, 2.89 g/cm³, pressures up to 10 GPa could be obtained in single-shock experiments using the single-stage gun available to us. Based on recent work we have done using the "universal" liquid Hugoniot developed by Woolfolk, Cowperthwaite, and Shaw³ at SRI to model the behavior of many liquids (and establish evidence of shock-induced reaction based on deviation

of the Hugoniot data from it),⁴ it appeared that bromoform might exhibit reactive behavior even below 3 GPa. With this in mind, five electromagnetic particle velocity

tWork performed under the auspices of the U.S. Department of Energy

DISTRIBUTION OF THIS HARMON .

gauging experiments were conducted on bromoform in an effort to measure evidence of the reactions.

II. EXPERIMENTAL SETUP

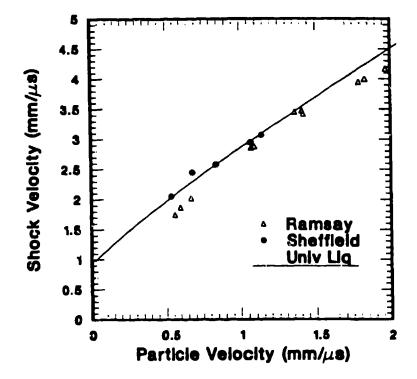
The experiments consisted of a liquid cell 68.6 mm in outside diameter made from Kel-F plastic; a 3-mm thick Kel-F front, a 3-mm-thick Kel-F ring with an inside diameter of 28.6 mm (which formed the liquid cavity), and a 12-mm-thick Kel-F back plate. Copper gauge elements, 5- μ m thick and rectangularly shaped (stirrup gauges) with a 50-µm-thick Kapton overlay, were epoxied to the front and back plates so the Kapton was in contact with the liquid. The active length of the gauge was 9 mm. The cell parts were epoxied together and then nylon screws were used to insure that the cell did not come apart under vacuum. Filling the cell with bromoform was accomplished using two small copper tubes epoxied into the back cell plate; these were crimped several times after the filling operation was complete. The cell was mounted to an aluminum backing plate and adjusted (so the tilt was kept below 1 mrad) inside the gun target chamber. An electromagnet, capable of producing a magnetic field of 825 gauss in the cell cavity area, surrounded the target assembly. A Lexan projectile was faced with either Vistal (pressed polycrystalline sapphire) or single crystal sapphire, depending on the impact stress. Aldrich bromoform (Aldrich #24,103-2) was used, as received, with a stated purity of 99 + %; it contained 1% ethanol-C₂H₅OH as a stabilizer.

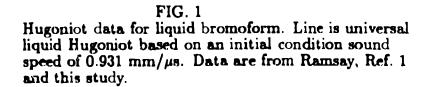
III. RESULTS AND DISCUSSION

In these experiments, because there were two gauges separated by about 3 mm of bromoform, it was possible to measure both particle velocity in the liquid and the shock velocity of the shock traveling from the first to the second gauge. This made it unnecessary to know the projectile velocity or the Hugoniot of the Kel-F in order to determine a Hugoniot state in the bromoform (assuming no reaction was occurring). Because of this the data are felt to be quite accurate, compared to explosively driven experiments in which impedance matching was required to establish a Hugoniot state (such as was done in the earlier experiments). Data from the five experiments are given in Table 1. These data are plotted, in Fig. 1, in shock-velocity particle-velocity space and compared to the universal liquid Hugoniot for bromoform (using an initial condition sound speed of 0.931 mm/ μ s)⁵ along with Ramsay's data. The waveforms from the four low r pressure experiments show no evidence of reaction. Reaction would be expected to manifest itself in terms of a two-wave structure such as has been previously observed for CS2⁶ and acrylonitrile.⁷ Particle velocity waveforms from Shot 745 had noise and strange shapes in the early times of both the front and back gauge records. Because these shapes do not fit with the other higher pressure data and our present understanding of what would be expected if reaction were occurring, we have chosen to treat this experiment as if there were no reaction (until further work is done). This means that up to 9.1 GPa there is no evidence of reaction but there is a possibility something is beginning to happen at 10 GPa.

Shot	Particle Velocity	Shock Velocity	Pressure	Relative Volume
Number	<u>mm</u> µ•	<u>m m</u> µ s	GPa	$\frac{V}{V_{o}}$
741	0.534	2.05	3.17	0.740
742	0.680	2.45	4.83	0.723
743	0.840	2.58	6. 26	0.674
744	1.067	2.95	9.10	0.638
745	1.138	3.07	10.1	0.629

TABLE 1 NEW HUGONIOT DATA FOR BROMOFORM





All five Hugoniot points are quite close to the universal liquid Hugoniot, indicating that this is a very good estimate for the Hugoniot of the material. Ramsay's data deviate from the universal liquid Hugoniot considerably at the low pressures. Whereas we first interpreted this to be possible evidence of low-pressure shock-induced reaction, we now feel there are significant errors in Ramsay's lower pressure data. Since there were no significant deviations from the predicted Hugoniot in our data up to 10 GPa, we believe that the reaction starts at or above this pressure level. It is possible that the bromoform is chemically reacting when it emits in the higher pressure regime where McQueen is using the material. Exactly what the reaction is remains unknown. The data taken at 10 GPa were obtained with the gun shooting at maximum projectile velocity in this type of experiment so it is doubtful that more work will be done until our new 2-stage gun becomes available.

It is perplexing that Ramsay states that bromoform becomes opaque at pressures above 6 GPa with an induction time of 1 to 2 μ s since we did not see hydrodynamic evidence of reaction in any of the experiments (with the possible exception of the 10 GPa experiment). This indicates that the reaction which causes the material to become opaque does not have a large enough volume change associated with it to be measurable with particle velocity gauges. The higher pressure data of Ramsay and McQueen lie below the universal liquid Hugoniot, which is evidence that the reaction products are more dense than the bromoform. If this were the case in the lower pressure range, we would expect to be able to measure evidence of this. It is possible that one reaction occurs at low pressures and a different reaction (which emits strongly) occurs at higher pressures. These questions remain to be answered with later work.

IV. ACKNOWLEDGMENTS

The author gratefully acknowledges the help of R. R. Alcon, W. J. Spencer, and T. N. Elder in building the experiments, shooting the gun, and obtaining the data. J. B. Ramsay and R. G. McQueen provided unpublished data that were very helpful in establishing a basis for this work.

V. REFERENCES

- J. B. Ramsay, unpublished Los Alamos data obtained in 1962 For Hugoniot data see p. 552, "<u>LASL SHOCK HUGONIOT DATA</u>," Ed. S. P. Marsh, (University of California Press, Berkeley, CA, 1980).
- 2. R. G. McQueen, unpublished Los Alamos data.
- 3. R. W. Woolfolk, M. Cowperthwaite, and R. Shaw, Thermochimica Acta 5, 409 (1973).
- 4. S. A. Sheffield, Bull. Am. Phy. S. 33(3), 710 (1988).
- 5. A. J. Moses, "THE PRACTICING SCIENTIST'S HANDBOOK: A Guide for Physical and Terrestrial Sciencists and Engineers," (Van Nostrand Reinhold Co., New York, 1978), p. 526.
- S. A. Sheffield, J. Chem. Phys. 81, 3048 (1984); S. A. Sheffield, in "<u>SHOCK WAVES</u> <u>IN CONDENSED MATTER 1987</u>," Eds. S. C. Schmidt and N. C. Holmes, (North-Holland, New York, 1988), p. 463.
- 7. V. V. Yakushev, S. S. Nabatov, and O. B. Yakusheva, Fiz. Goreviya i Vzryva 10(4), 583 (1974); Translation in Comb. Expl. and Shock Waves 10(4), 509 (1975).